

Thunderstorm Ground Enhancement (TGE) events observed on Aragats in 2018-2019 years

A. Chilingarian^{1,2}, H.Mkrtchyan¹, **D.Aslanyan**¹, G. Karapetyan¹, B.Mailyan³, B.Sargsyan¹,

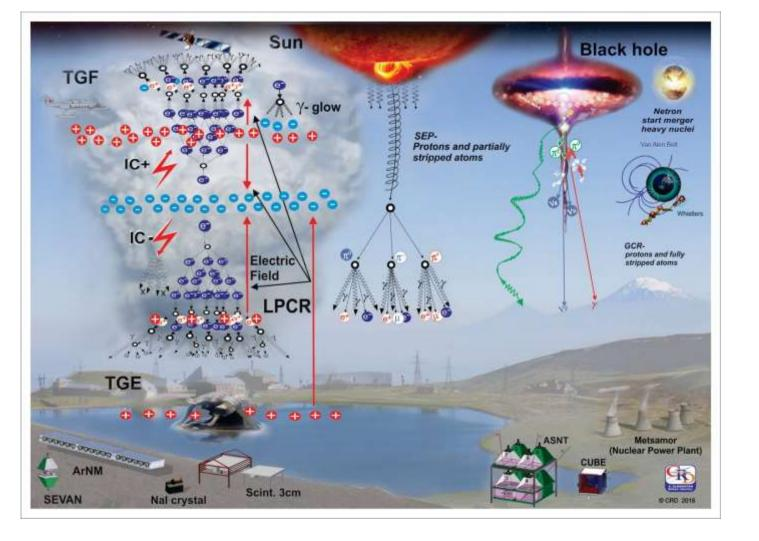
¹Alikhanyan National Lab (Yerevan Physics Institute), Armenia

²Space Research Institute of RAS, Russia

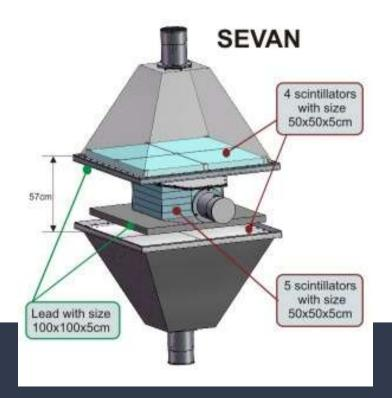
³Center for Space Plasma and Aeronomic Research, University of Alabama in Huntsville

Overview

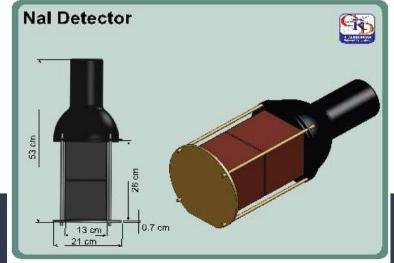
- Instrumentation
- Monthly and yearly distribution of TGEs
- Electric field disturbance distribution
- Temperature distribution



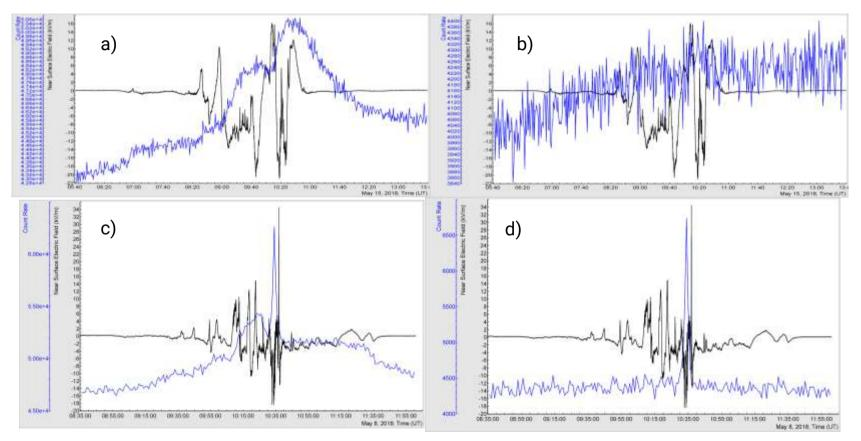
Instrumentation





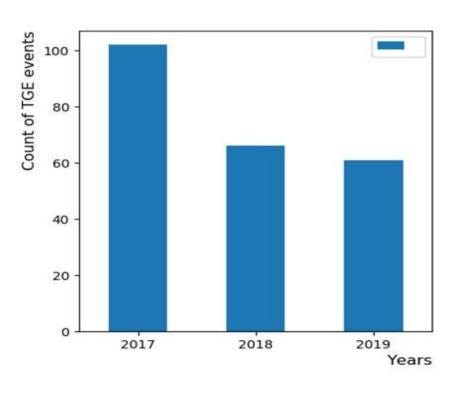


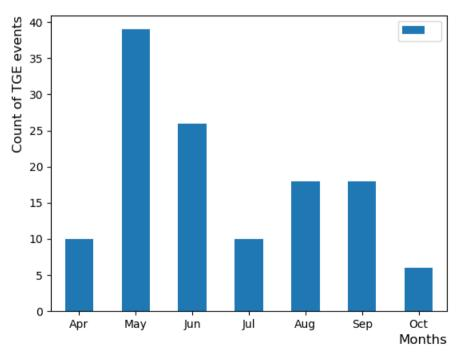
Events and without HEP.



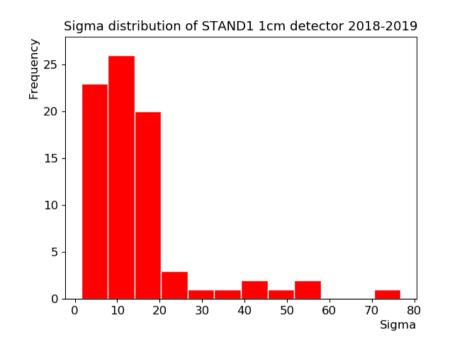
May 15, 2018(without HEP) and May 8, 2018(HEP) events. a),c) NaI scintillator #1; b),d) NaI scintillator #5

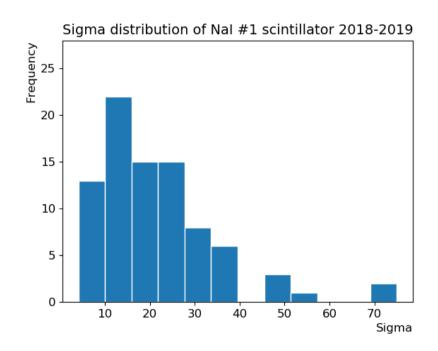
Yearly and monthly distribution of TGEs



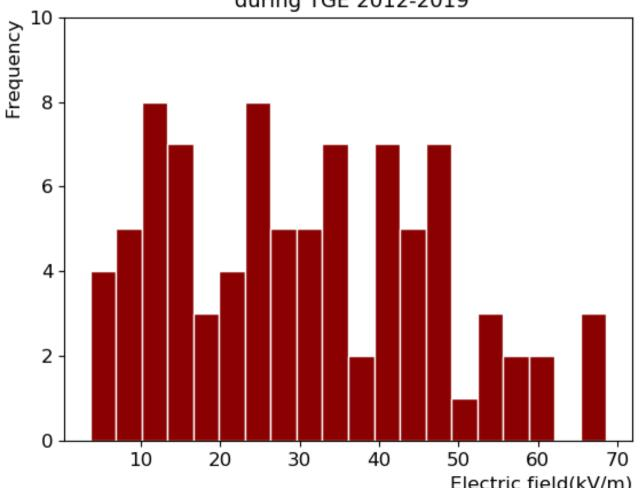


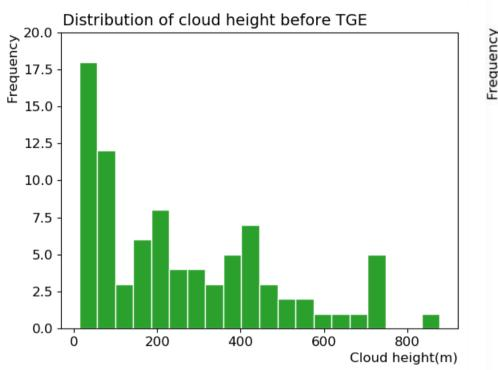
Sigma distribution for STAND1 and NaI #1 scintillator for 2018-2019

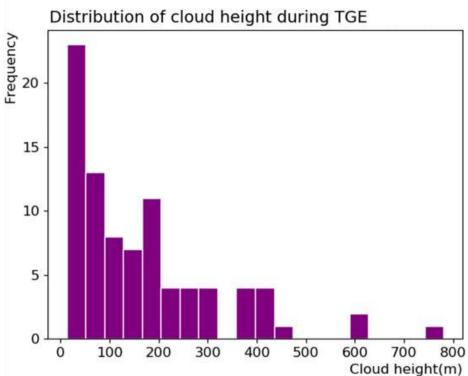


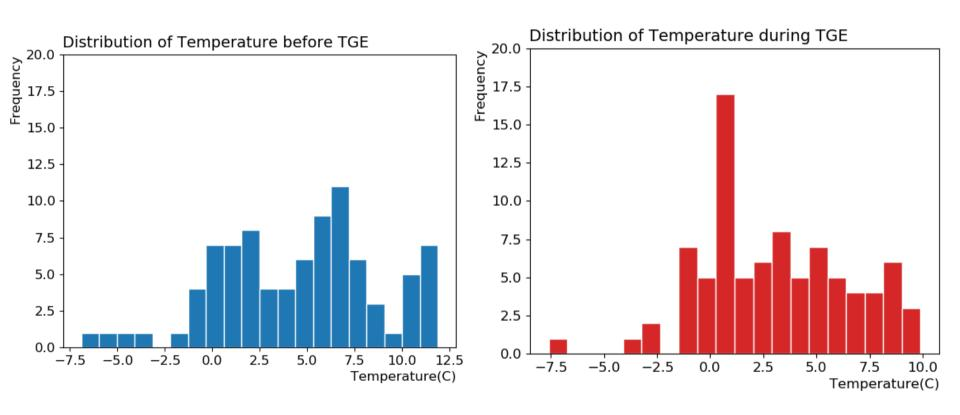


Distribution of absolute value of electric field difference during TGE 2012-2019









Conclusions

- More than 100 TGEs in 2018 and 2019 were analysed. Around 60 events will be further investigated
- We observe high activity during May, June, August and September,
 with May having the highest activity for 2018 and September for 2019.
- Big TGEs are rare, with most falling within 10 to 20 sigmas from the mean.
- We see clouds usually within 100 to 200 metres above the station before TGEs and during the TGE the clouds come closer to the station.

Thank you!